


RH Extend

DESIGNED FOR HUMAN PERFORMANCE

RH EXTEND

This elegant chair is as user-friendly as it is ergonomic. RH Extend is designed to give your body the best possible support and relaxation, while at the same time encouraging you to move around. RH Extend is easily adjustable to give everyone a unique working position. All RH Extend chairs are also available in ESD editions.





RH Extend 220

INTUITIVE DESIGN

A functional chair at a comfortable price

The RH Extend is a high-performance ergonomic work tool. Its intuitive design makes it the ideal choice for today's everchanging workplace. The Extend range comes in two sizes – medium and large – and with two mechanism options ensuring the perfect fit for any organisational need. The fact that it is also among the very best of environmentally sound chairs available makes it an even more compelling proposal.





Functionality

(1)

(2)

(3)

(4)

(5)

(6)

(7)

(8)

(9)

The neckrest

can be adjusted by height and depth, providing comfort and support.

The backrest

is available in two sizes and is equipped with a "Tvedts" cushion, providing superb support for the whole upper body. The shape of the backrest encourages movement. The height is adjusted with the simple push of a button.

The armrests

two armrest variants are available. Both can be adjusted by height and width, one can also be adjusted by depth while the other can be rotated 360 degrees.

The seat

provides excellent support and has a waterfall edge to reduce pressure on the underside of the thighs, aiding circulation. It is also designed to keep you positioned in the middle of the seat, even when it is inclined forward. Choose between two seat sizes.

The controls

for the height and depth of the seat, as well as for the angle of the backrest (RH Extend 220/200) are all conveniently located on the right-hand side of the chair. The height improves blood flow in the legs while the seat depth provides greater comfort and support. Pictograms make controls easy to understand.

The tilt mechanism

is infinitely adjustable, with a smooth action that can be locked in any chosen position. Dynamic seating means the chair follows your every movement regardless of working position providing complete support, enabling you to always sit correctly and breathe properly.

Tilt resistance

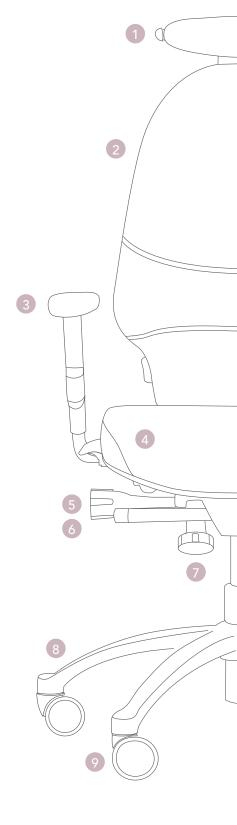
of the tilt mechanism is simply adjusted according to body weight and height. This allows the chair to follow your movements without the need to exert muscular force to push the chair into new positions. The control is located beneath the seat.

Footbase

there are three base designs available. Grey, black or polished aluminium.

Castors

for both soft and hard floors are available.





AN ENVIRONMENTALLY INTELLIGENT CHAIR

All chairs from RH are as kind to the environment as they are good for the body. Like all our chairs, the RH Extend is recyclable. Many of its components are made from recycled materials, our manufacturing processes use low energy technology.

The seat and backrest pads are exchangeable - so you will not need to replace your chair just because the upholstery needs to be changed. This benefits both your wallet and the environment.





CERTIFICATES

- EN 1335
- IEC 61340 (ESD)
- BS 5459
- Möbelfakta
- EPD, ISO 14025
- GREENGUARD



Options

For your flexibility, a number of accessories are available for the RH Extend. Naturally, you can also buy the basic chair and add accessories as you need them.

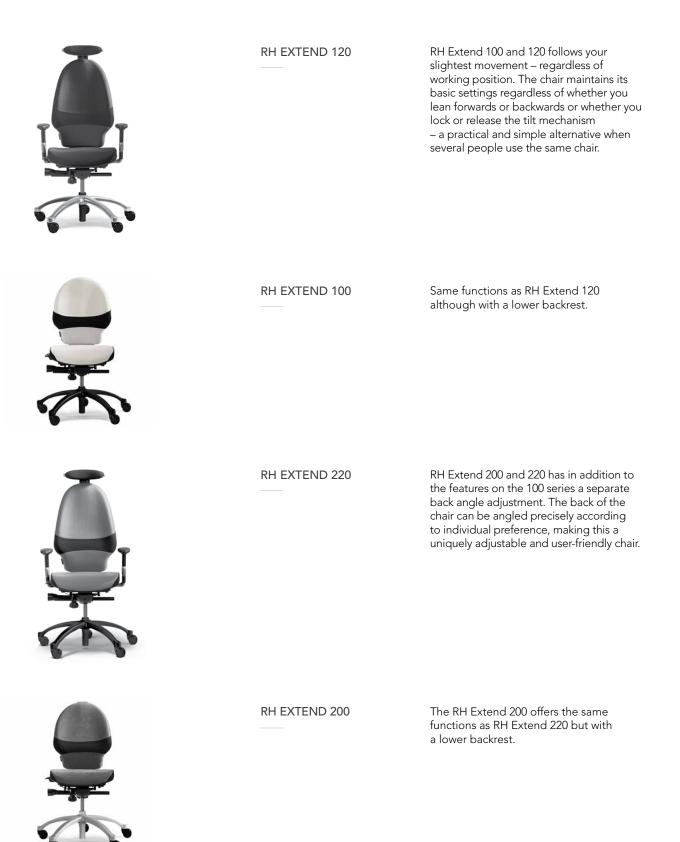


- 1 Neckrest
- 2 Coat-hanger
- 3 Exchangeable pad
- 4 Decorative stitching
- 5 Extra-large seat
- 6 Armrest 8E (height, depth, width)
- 7 Armrest 8S (height, width, rotating)
- 8 Armrest 8E Black/ESD, depth-adjustable
- 9 Castors for hard floors
- 10 Base 5X polished aluminium
- 11 Base 5X black lacquered aluminium
- 12 Base 5X grey lacquered aluminium

Gas stems

4Q, standard, approx. 400-510 mm 4P, approx. 440-550 mm

Different styles for different users





Flokk Ltd Upper Tulse Hill Trading Estate 5 Somers Place, London, SW2 2ALTel: 020-8683 9930 Fax: 020-8683 9940 info@flokk.uk flokk.com

Showroom 63 Central Street Clerkenwell London EC1V 3AF

